

## MICRO EXCAVATORS | 8008/8010 CTS

Operating weight: 950kg/1110kg Net engine power: 9.0kW/13.8kW



## **PRODUCTIVITY AND PERFORMANCE.**

SMALL ENOUGH TO FIT THROUGH DOORWAYS, STRONG ENOUGH TO DO THE WORK OF TEN MEN. JCB MICRO EXCAVATORS ARE REMARKABLE BOTH FOR THEIR COMPACT SIZE AND THE FACT THAT THEY'RE EXTREMELY POWERFUL.





### Mini but mighty.

Both these machines are compact giving superb performance in the most restricted areas, including within buildings and in rear gardens. Yet they are also the most powerful machines of their size on the market, dramatically reducing the time and manpower (just one man plus the Micro) it takes to carry out labour-intensive digging jobs.

Increased digging forces and lift capacity allows use of larger attachments.

An extending undercarriage on both machines gives greater stability and class-leading dig depth and reach.

Class-leading power reduces time and manpower of labour-intensive digging jobs 8008 tubular boom keeps weight down and provides protection for hoses.

8008cts

# VERSATILITY, SERVICEABILITY, EASE OF OPERATION.







#### Easy wherever you are.

Compact size and minimal tailswing allows operation in confined areas, inside buildings and against walls.

With exceptional leg room and no change-over switches to confuse the user, all functions operate independently of each other, allowing professionals and novices alike to get to grips with the machine quickly and easily.

We've ensured that daily service checks are quick and easy to carry out, while a 11.5 litre fuel tank means you get a full day's running time, with no need to stop what you are doing and fill up.

**G** Transport by trailer allows fast transfer from site to site.





# VALUE ADDED.

JCB'S WORLDWIDE CUSTOMER SUPPORT IS FIRST CLASS. WHATEVER YOU NEED AND WHEREVER YOU ARE, WE'LL BE **AVAILABLE QUICKLY AND EFFICIENTLY TO HELP MAKE SURE** YOUR MACHINERY IS PERFORMING TO ITS FULL POTENTIAL.



1 Our Technical Support Service provides instant access to factory expertise, day or night, while our Finance and Insurance teams are always on hand to provide fast, flexible, competitive quotes.

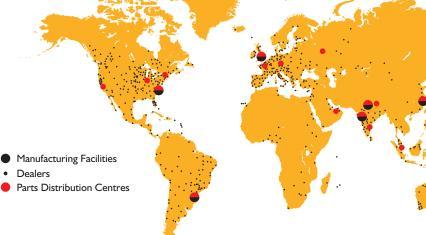
2 The global network of JCB Parts Centres is another model of efficiency; with 15 regional bases, we can deliver around 95% of all parts anywhere in the world within 24 hours. Our genuine JCB parts are designed to work in perfect harmony with your machine for optimum performance and productivity.

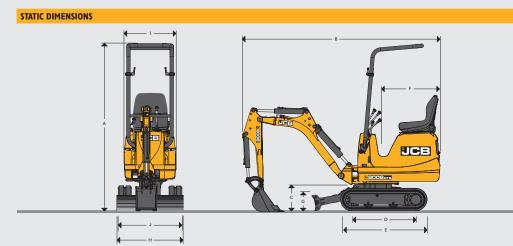


**3** JCB Premier Cover offers comprehensive extended warranties and service agreements, as well as service-only or repair and maintenance contracts. Irrespective of what you opt for, our maintenance teams around the world charge competitive labour rates, and offer non-obligation quotations as well as fast, efficient insurance repair work.

Note: JCB LIVELINK and JCB Premier Cover may not be available in your region, so please check with your local dealer.







Machine model		8008	8010		
	Dipper	mm	880	800	950
А	Overall height (trans pos)	mm	2310	2295	2295
В	Overall length (trans pos)	mm	2682	2957	3000
С	Kingpost clearance	mm	356	345	345
D	Sprocket idler centres	mm	865	930	930
Е	Undercarriage length	mm	1165	1230	1230
F	Tailswing	mm	800	900	900
G	Dozer height	mm	200	200	200
Н	Dozer width (retracted)	mm	700	700	700
	Dozer width (extended)	mm	900	1000	1000
1	Superstructure width	mm	695	695	695
J	Width over tracks (retracted)	mm	700	700	700
	Width over tracks (extended)	mm	865	1000	1000
	Max bucket tearout	kN	9.3	10.8	10.8
	Max dipper tearout	kN	4.6	8.34	7.02
	Travel speed	kph	1.8	2	2
	Drawbar pull	kN	7.75	9	9
	Slew speed	rpm	7	8	8

ENGINE			
Machine model		8008	8010
Model		403D-07	403D-11
Rated power		ISO 14396 (SAE	J   995 – Gross)
Gross power	kW @ 1800 rpm	9.0	13.8
Gross torque	Nm @ 1800 rpm	46	65
Displacement	сс	762	3
Gradeability	degrees	35	35
Starter motor	kW	1.2	1.4
Alternator	amp	15	15

UNDERCARRIAGE			
Machine model		8008	8010
No of bottom rollers		2	3
Track width	mm I 80		180
Ground bearing pressure	Kg/ cm <sup>2</sup>	0.23	
Ground clearance	mm	130	150
Track tensioning		Grease	Grease

HYDRAULIC SYSTEM					
Machine model		8008	8010		
Pump		2 section gear	3 section gear		
Nominal output	lpm	.2 x 2	12 × 2		
Excavator/track main relief	bar	170	180		
Slew main relief	bar	90	95		
Auxiliary hydraulic flow	ltr	22.4	24		

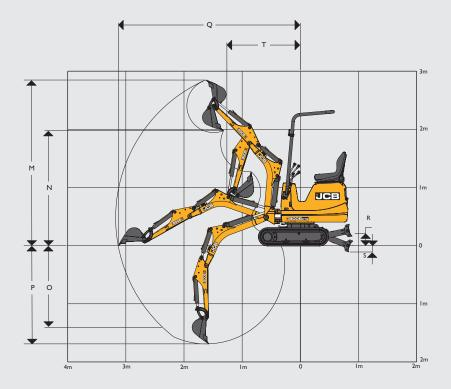
WEIGHTS				
Machine model		8008	8010	
Operating weight*	kg	950	1110	
Transport weight with 2 post TOPS	kg	875	1028	
2 post TOPS weigh	kg	35	66	

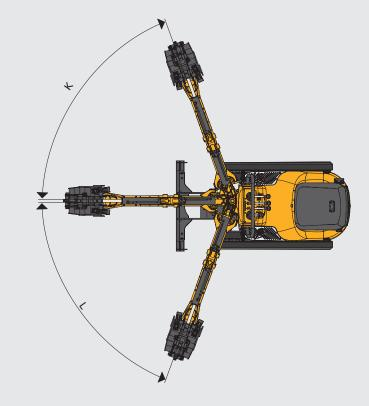
\*Operating weight to ISO 6016 including 2 post TOPS frame, rubber tracks, standard dipper, standard dozer, 300mm bucket, full tanks and a 75kg operator.

SERVICE CAPACITIES				
Machine model		8008	8010	
Water system capacity	ltr	2.6	5	
Fuel tank capacity	ltr	11.5		
Engine oil capacity	ltr	3.0	4.4	
Hydraulic system capacity	ltr	21		
Hydraulic tank capacity	ltr	r 16		

STANDARD EQUIPMENT	Full audible systems, Slew travel lock, Rubber tracks. Extending undercarriage, ISO Pattern Controls, Vinyl static seat, 800mm dipper (8010), 880mm dipper (8008), Boom offset, Dozer blade.
OPTIONAL EQUIPMENT	TOPS* certified frame, Front handrail, Toolkit, Double acting pipework, Boom worklight, 950mm Dipper (8010 only), Boom worklight. General purpose buckets 160mm to 410mm (8008), 160mm to 600mm (8010), Ditching/Grading buckets 700mm (8008) 760mm and 900mm (8010), JCB Breaker HM60, Earthdrills. *Please note TOPS frame maybe a legal requirement in your territory.


#### WORKING RANGE





Machine model		8008	8010	
	Dipper mm	880	800	950
К	Boom swing right degrees	70	70	70
L	Boom swing left degrees	70	70	70
Μ	Max dig height mm	2840	2600	2700
Ν	Max dump height mm	1980	1790	1895
0	Max vertical dig depth mm	1480	1613	1763
Ρ	Max dig depth-dozer up mm	1690	1915	2065
	Max dig depth-dozer down mm	-	2000	2150
Q	Max ground level reach mm	3110	3090	3190
	Bucket rotation degrees	191°	201°	201°
R	Dozer cut above ground mm	200	156	156
S	Dozer cut below ground mm	110	169	169
Т	Min. slew radius mm	1240	1090	1110





## ONE COMPANY, OVER 300 MACHINES.

Your nearest JCB dealer

#### Micro Excavators 8008/8010 CTS

Operating weight: 950kg/1110kg Net engine power: 9.0kW/13.8kW

JCB Sales Limited, Rocester, Staffordshire, United Kingdom ST14 5JP. Tel: +44 (0)1889 590312 Email: salesinfo@jcb.com Download the very latest information on this product range at: www.jcb.com

©2009 JCB Sales. All rights reserved. No part of this publication may be reproduced, stored in a retrieval system, or transmitted in any form or by any other means, electronic, mechanical, photocopying or otherwise, without prior permission from JCB Sales. All references in this publication to operating weights, sizes, capacities and other performance measurements are provided for guidance only and may vary dependant upon the exact specification of machine. They should not therefore be relied upon in relation to suitability for a particular application. Guidance and advice should always be sought from your JCB Dealer. JCB reserves the right to change specifications without notice. Illustrations and specifications shown may include optional equipment and accessories. All images are correct at time of print. The JCB logo is a registered trademark of J C Bamford Excavators Ltd.



9999/5252 en-GB 07/16 Issue 6